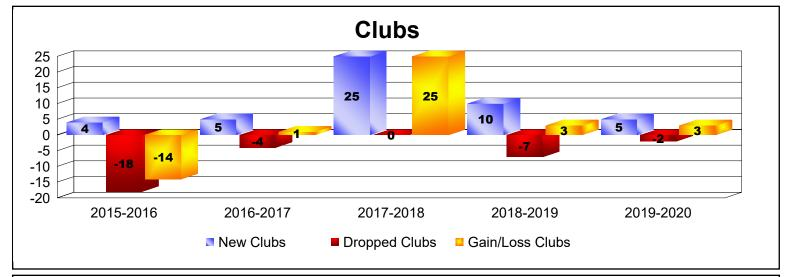
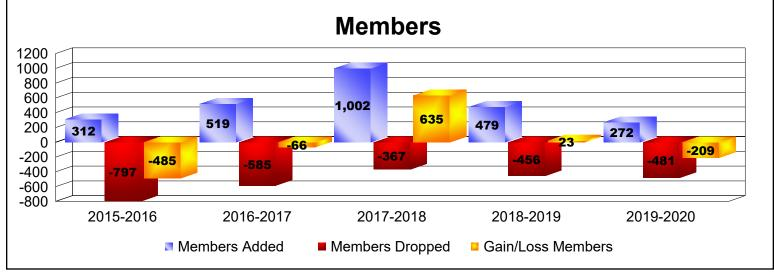
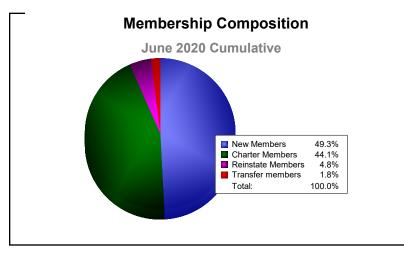
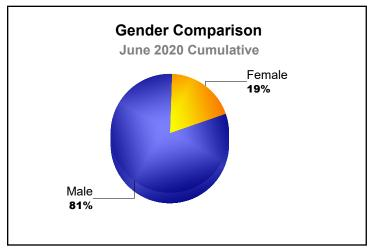
District 315B2 As of June 2020 Cumulative

Year	New Clubs	Dropped Clubs	Gain/ Loss Clubs	New Members	Charter Members	Reinstate Members	Transfer Members	Total Member Added	Total Members Dropped	Gain/ Loss Members
2015-2016	4	-18	-14	185	115	3	9	312	-797	-485
2016-2017	5	-4	1	375	120	4	20	519	-585	-66
2017-2018	25	0	25	407	527	50	18	1002	-367	635
2018-2019	10	-7	3	234	234	10	1	479	-456	23
2019-2020	5	-2	3	134	120	13	5	272	-481	-209
Average	10	-6	4	267	223	16	11	517	-537	-20









MBR0065 Page 1 of 1 7/7/2020 3:42:50AM